Slotted Scheduled Tag Access in Multi-Reader RFID Systems

Zongheng Zhou Ask.com Email: zongheng@gmail.com Himanshu Gupta, Samir R. Das, and Xianjin Zhu Dept. of Computer Science, Stony Brook University, NY Email: {hgupta,samir,xjzhu}@cs.sunysb.edu

Abstract-Radio frequency identification (RFID) is a technology where a reader device can "sense" the presence of a closeby object by reading a tag device attached to the object. To improve coverage, multiple RFID readers can be deployed in the given region. In this paper, we consider the problem of slotted scheduled access of RFID tags in a multiple reader environment. In particular, we develop centralized algorithms in a slotted time model to read all the tags using near-optimal number of time slots. We consider two scenarios - one wherein the tag distribution in the physical space is unknown, and the other where tag distribution is known or can be estimated a priori. For each of these scenarios, we consider two cases depending on whether a single channel or multiple channels are available. All the above version of the problem are NP-hard. We design approximation algorithms for the single channel and heuristic algorithms for the multiple channel cases. Through extensive simulations, we show that for the single channel case, our heuristics perform close to the approximation algorithms. In general, our simulations show that our algorithms significantly outperform Colorwave, an existing algorithm for similar problems.

I. Introduction

RFID is an identification system that consists of readers and tags [1]. A tag has an ID (a bit string) stored in its memory. The reader is able to read the IDs of the tags in the vicinity by running a simple link-layer protocol over the wireless channel. In a typical RFID application, tags are attached to objects of interest, and the reader detects presence of an object by using an available mapping of IDs to objects. RFID tags can be *active* or *passive* depending on whether they are powered by battery. We focus on passive tags in this work. Passive tags are prevalent in supply chain management as they do not need a battery to operate. This makes their lifetime unlimited and cost negligible (only few US cents per tag). The power needed for passive tags to transmit their IDs to the reader is "supplied" by the reader itself.

An important performance metric of RFID systems is *read* throughput (number of tags read per time slot). High read throughput is critical when tags are exposed to readers only briefly. This happens when tags are mobile, as is often the case in supply chain management or manufacturing environments. So far, the research community has addressed the read throughput problem for a single reader only. However, large-scale RFID deployments in future will hardly involve a single reader. This is because each RFID reader has a limited *interrogation* region within which it can communicate with a tag. The interrogation region of a reader depends on many factors including antenna, presence of obstacles, tag characteristics, etc. It is not uncommon that a single reader

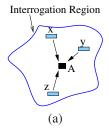
is unable to cover the entire region of interest. This motivates the use of multiple RFID readers – geographically dispersed and networked in some fashion (in an ad hoc network, e.g.) – performing tag reading concurrently. Use of multiple readers not only improves coverage, but also improves read throughput by virtue of concurrent operation.

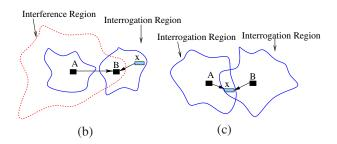
However, several collision problems might occur when multiple readers are used within close vicinity. This makes deployment of multiple readers a very different problem than a traditional sensor cover problem [8]. The collisions are not easy to handle either. Unlike traditional wireless networking, in RFID we deal with two different entities - readers and tags. The collision can happen in either of these two entities giving rise to newer issues. Collisions at tags are particularly problematic as tags have almost zero computing power. This makes carrier sense-based collision resolution either hard or overly conservative [13]. In this paper, we take a very different approach. We use a notion of slotted time and scheduled read operations similar to STDMA (Spatial Time Division Multiple Access) protocols [19] for collision resolution. However, due to the different nature of collisions, the traditional STDMA protocols are insufficient in our context.

To determine reading schedules, we take advantage of the fact that in multi-reader deployments, RFID readers are static and often carefully deployed in a planned fashion. They also typically have a wired backhaul which can be used for time synchronization. Planned deployment makes it possible to perform RF site surveys to measure the readers' locations and their interference patterns that are inputs to the scheduling algorithms developed here. The algorithms are centralized and need to run only once after the survey. Thus, their run-time is thus not a critical factor so long as they are reasonable. Like many STDMA scheduling problems in wireless networks, we will show that the scheduling in the RFID context is also NP-hard; thus, approximation algorithms are desired.

In this paper we will address both single channel and multichannel scheduling algorithms for multiple RFID readers. For single channel cases, we are able to develop approximation algorithms. But for multiple channel cases, we develop only heuristics. We evaluate all solutions via extensive simulations. A key advantage of our approach is that the scheduling works as an overlay on the link-layer. Existing link-layers used in single reader context can still be used with our algorithms.

Fig. 1. Collisions in RFID systems. (a) Tag-Tag collision - Tags x, y, and z respond to reader A simultaneously, causing collision at A. (b) Reader-Tag collision - Response from tag x to reader B is "drowned" by the signal from reader A. (c) Reader-Reader collision: Signal/queries from reader A and B collide at tag x.





II. Background on RFID Systems

Interrogation and Interference Regions. Each RFID reader is associated with a three-dimension interrogation region and a three-dimensional interference region. The interrogation region is the region around a reader where a tag can be successfully read in the absence of any collisions. The interference region is the region around a reader where the signal from the reader reaches with sufficient intensity so as to interfere with a tag response. No relationship between these regions is assumed. We also do not make any assumptions about the shapes of these regions. However, these regions must be known. This can be done by a RF site survey using a localization device and radio signal strength measurement device. We assume that the RFID reader deployment is planned so that such surveys are practical.

Given a set of readers, we use the term *region monitored* by the readers to mean the union of the interrogation regions of the readers. We also assume that depending on the application and environment, there may be multiple orthogonal channels available to a reader for communication.

Collisions in Multi-Reader Systems. Simultaneous transmissions in RFID systems lead to collisions. In particular, there are three types of collisions.

- 1) *Tag-tag collision:* This occurs when multiple tags are present in the interrogation region of a reader and transmit IDs at the same time. See Figure 1(a). To schedule the tag responses in a collision-free manner, we need an appropriate link-layer protocol such as framed Aloha [17] or tree-splitting [12], [15]. We describe these protocols in Section III.
- 2) Reader-tag collision: This happens when a reader is in the interference region of another reader. In Figure 1(b), interference from A can "drown" the signal from tag x targeted for B. Reader-tag collision can be avoided by assigning different channels to near-by readers [7], or by scheduling the near-by readers to be active at different times.
- 3) Reader-reader collision: This happens when two readers with overlapping interrogation regions are active at the same time. In such a case, the tags in the overlapped region can not differentiate between the two signals

¹However, for the running time of our approximation algorithms to be polynomial, the area of the interference region should have a known lower bound (see Equation 1).

from the two readers. See Figure 1(c). Interestingly, this collision cannot be avoided by operating the readers in different channels. The only way to avoid this collision is to not activate the interfering readers at the same time.

In this paper, we focus on alleviating reader-tag and reader-reader collision problems in a multiple-reader environment by using an STDMA style single-channel or multi-channel scheduling. The basic idea is to use synchronized slots on the readers and activate appropriate readers in appropriate channels in appropriate time slots. The tag-tag collisions are resolved using an independent link layer protocol (such as framed-Aloha based [17] or a tree-splitting protocol [15]). Thus, no fundamental change in the link layer is needed.

III. Related Work

Recently, several approaches have appeared in literature to avoid collisions in RFID systems. Below, we classify them into two groups depending on the type of collisions they address.

Avoiding Tag-Tag Collisions. Recently, several papers [5], [12], [15], [17] have designed link layer protocols to avoid tagtag collisions. In particular, [12], [15] propose a *tree-splitting* protocol, where the reader organizes the entire ID space of tags into a binary *tag tree* with each tag ID mapped to a leaf. The reader then traverses the tree in a depth-first order. At each tree node, it broadcasts a query message with the bit string corresponding to the tag tree node. A tag, on receiving a query message, responds iff the bit string in the message is the prefix of its own ID. If multiple tags respond, the response messages collide and the reader continues with the depth-first traversal of the tree. No collisions at an interior node u means that there are no more tags remaining in the subtree rooted at u, and thus, the subtree is not traversed further. In a recent work, [16] proposes optimizations to tree traversal.

In Framed Aloha [17] (based on slotted Aloha protocol [3]), a query frame is chosen with a sufficiently large number of time slots and each tag chooses a random time slot to send a response. The reader sends confirmation when it hears a tag response correctly. If collision happens, the colliding tags must choose another random slot to send a response. The reader adjusts the frame size (number of time slots) according to the number of collisions detected in the previous frame.

Avoiding Reader-Reader or Reader-Tag Collisions. Colorwave [18] is the one of the first works to address reader-reader collisions. It only considers a single available channel. In particular, it tries to randomly color the readers such that

each pair of interfering readers have different colors. If each color represents a time slot, then the above coloring should eliminate reader-reader collisions. If conflicts arise (i.e., two interfering readers pick the same color), only one of them sticks to the chosen color and the other picks another color.

In [7], the authors suggest coloring of the interference graph (as defined in Definition 6) using c colors, where c is the number of available channels. If the graph is not c-colorable using their suggested heuristic, then the authors suggest removal of certain edges and nodes from the interference graph. This work aims at avoiding the reader-tag collisions exclusively.

In the recent EPCGlobal Gen 2 standard [2], a dense reading mode has been proposed, where the tag responses happen in different channels than the readers. If the number of channels are sufficient, this technique eliminates reader-tag collisions, but requires a relatively sophisticated tag technology.

For a given network of readers and communication pattern, [9] proposes a Q-learning process that yields an optimized resource (channel and time slot) allocation scheme after a training period. The training process determines the channel and time slot to allocate to a reader, when a new read request comes in. The above work considers both reader-reader and reader-tag collisions, but assumes that readers involved in a reader-reader or reader-tag collisions can somehow communicate with each other. Moreover, they assume a fixed number of time slots, and aim at maximizing the frequency and time utilization ratio rather than the more practically important metric of total reading time. Finally, the above work does not provide any performance guarantee.

IV. Problem Formulation

We develop algorithms for two key scenarios – when the spatial distribution of tags is unknown and when it is known. The spatial distribution of tags plays a critical role in the algorithm because of our reliance on common link layer protocols, wherein time required to read tags is proportional to the number of tags to be read [15], [17]. Thus, without the knowledge of tag distribution, the relative importance of the various subregions cannot be estimated, i.e., how long should each subregion be covered/read by a reader. The above is true even if the total number of tags can be estimated [14]. Thus, in the context of unknown distributions, we consider the "minimum covering schedule" problem of computing the smallest slotted-schedule of readers such that the computed schedule "covers" the entire given region. To read all the given tags in the region, such a designed schedule is repeated iteratively until all tags are read. If tag distributions vary widely, then the above strategy (of iterating over a covering schedule) may be inefficient, since in the later iterations some of the readers may not have any tags to read. However, when tag distribution is unknown, any scheduling algorithm will suffer from the same issue. On the other hand, with the knowledge of tag distribution, such inefficiencies can be alleviated.

In this section, we formally define the minimum covering schedule (MCS) problem for the "unknown tag distribution" scenario. The corresponding problem in the "known tag distribution" scenario will be formulated and addressed in Section VI. To formally define the MCS problem, we start with a few definitions. First, we define when a tag is considered "readable" by a reader. Then, we define the concept of a covering schedule of readers. Informally, our MCS problem is to determine the shortest covering schedule of readers for a given set of readers and channels.

<u>Time Slots.</u> As noted before we are using a slotted time model. In each time slot, each reader is either *active* or *inactive*. In addition, in a time slot, each active reader operates on an appropriately chosen channel, and tries (not necessarily with success) to read the tags in its interrogation region. The size of the time slot is chosen to be sufficiently large so that each active reader *A* is able to read at least one tag within the time slot, as long as there are some tags that can possibly be read (i.e., well-covered tags, as defined below) by the reader *A*. In the context of the tree-splitting algorithm [15], the time slot size can correspond to the time required to traverse a certain number of tree edges such that one tag is read.

Definition 1: (Well-Covered Tag/Location.) A tag G or its location is said to be well-covered by a reader A in a time slot, wherein \mathcal{R} is the set of active readers, if the below conditions hold.

- The reader A is in \mathcal{R} , and the tag G is in the interrogation region of A.
- The reader A is not in the interference region of any other reader $A' \in \mathcal{R}$ such that A' is operating on the same channel as A in the given time slot. This condition ensures that there are no reader-tag collisions.
- There is no other reader A' in R such that the tag G is in the interrogation region of A'; the reader A' may be operating on any channel. This condition ensures that there are no reader-reader collisions.

Due to the first and the last condition, a tag can be well-covered by at most one reader in any time slot. \Box

Definition 2: (Covering Schedule of Readers.) Consider a set of readers \mathcal{R} and a set of available channels F. Let \mathcal{M} be the region monitored by \mathcal{R} (i.e., the union of their interrogation regions), and τ (number of time slots) be some positive integer. A covering schedule of readers for \mathcal{R} is an assignment $\Psi: (\mathcal{R} \times \{1, 2, \ldots, \tau\}) \to (F \cup \{\text{Inactive}\})$ of readers to channels (or being inactive) in each time slot, such that each location in \mathcal{M} is well-covered by some reader in one of the time slots. Here, τ is called the size of the covering schedule of readers.

Use of Covering Schedule of Readers to Read Tags. As mentioned before, the time slot size is chosen such that each active reader A is able to read at least one tag within the time slot, if there is at least one tag well-covered by A. Thus, if we iterate over a covering schedule of readers, then we are guaranteed to read any distribution of tags in the region monitored by the given readers. This is easily achieved by rendering a tag passive (using a lower layer protocol) when it is read; thus, an already read tag does not participate in later iterations. The

number of iterations required to read all the tags is equal to the maximum number of tags well-covered by a reader in any time slot of the given covering schedule. We now formally define the MCS problem for the case of unknown distribution of tags.

Minimum Covering Schedule (MCS) Problem. Given a set of readers \mathcal{R} (with locations and associated regions) and a set of channels F, the *Minimum Covering Schedule (MCS) Problem* is to find the minimum-size covering schedule of readers for \mathcal{R} .

The above defined MCS problem is NP-hard, since it reduces to set-cover for the special case of single channel and very large interference regions. We note that most geometric versions of set-cover remain NP-hard [4], [10].

V. Minimum Covering Schedule (MCS) Problem

In this section, we develop algorithms for solving the Minimum Covering Schedule (MCS) problem for both single and multiple channel settings, when the spatial distribution of tags is not known a priori. Before developing the formalisms, we first informally describe our approach for the single channel; generalization to multiple channels is straightforward.

The basic idea is to use a greedy algorithm to activate a set of non-interfering readers in each time slot such that a maximum possible amount of "new" area is covered in each slot. The new area means the area not covered in a prior slot. The area here is measured in terms of the number of atomic subregions (called subelements) formed by the intersection of interrogation regions of the readers. Thus, for each time slot, the problem boils down to choosing an independent set in the "interference graph" of readers such that the maximum number of new subelements are covered by these readers. This "weighted" independent set problem being NP-hard, we develop an approximation algorithm. In essence, the greedy algorithm uses this approximation algorithm as a subroutine.

The greedy algorithm for the single channel case is called GA-1. The weighted independent set problem is called DWIS (dynamic weighted independent set). The word "dynamic" is added to signify that the weights for readers are not constant. They change from slot to slot as more and more subelements are covered. Finally, the approximation algorithm for DWIS is called DWIS-PTAS as it uses a polynomial-time approximation scheme (PTAS). Now, we define the concepts of subelement, coverage, and interference graph for more formal treatment of the algorithm.

Definition 3: (Subelement; Well-Covered Subelement.) A subelement is a geographic region. Two points belong to same subelement if and only if they belong to the interrogation regions of the same set of readers. See Figure 2, where there are 13 subelements corresponding to 4 readers and their interrogation regions R1 to R4.

A subelement s is said to be well-covered by a set of readers A in presence of a set of active readers $A_1 (\supseteq A)$ if some²

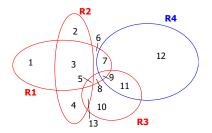


Fig. 2. Illustrating the concept of subelements.

location in s is well-covered by some reader in \mathcal{A} (based on Definition 1) when the set of active readers is \mathcal{A}_1 . Note that whether a subelement is well-covered by \mathcal{A} or not depends on the given set \mathcal{A}_1 of active readers.

Definition 4: (Unread Subelement.) A subelement s is considered *unread* at a given time slot if some location in s has not been well-covered by any reader in any of the *previous* time slots.

Note that the MCS problem is essentially to "read/cover" all the subelements using a minimum-size schedule of readers.

Definition 5: (Weight of Readers.) The weight of a set of readers \mathcal{A} in the given time slot is denoted by $w(\mathcal{A})$, and is defined as the number of unread subelements in the given time slot that are well-covered by \mathcal{A} in presence of \mathcal{A} . Above, each reader in \mathcal{A} is associated with a channel (which will be either stated or evident from the context).

For clarity, we use w(A) for $w(\{A\})$ where A is a reader. Note that $w(A_1 \cup A_2)$ may be less than $w(A_1) + w(A_2)$ (due to the collisions).

Definition 6: (Interference Graph; Independent Set of Readers.) The interference graph is an undirected³ graph over the set of readers in the system such that an edge (A, A') exists in the interference graph if A lies in the interference region of A' or vice versa. An edge (A, A') in the interference graph signifies that A and A' will incur a reader-tag collision if they are active on the same channel in the same time slot.

A set of readers is called *independent* if it forms an independent set of vertices in the interference graph. \Box

Note that the above interference graph is defined based on only the interference regions. Essentially, our strategy is to *completely* avoid reader-tag collisions by picking an independent set (as defined above) of readers in each time slot. This makes sense since reader-tag collisions between two readers renders at least one of the readers completely useless (incapable of reading any tags based on Definition 1). On the other hand, reader-reader collisions between two readers only disallow certain tags (in the intersection of the interrogation regions) to be well-covered by any reader. Thus, we *minimize* (rather than eliminate) reader-reader collisions by picking an

²Note that if some point in s is well-covered by a reader B, then all the points in s are well-covered by B.

 $^{^3}$ Even though the interference between two readers may be directed (due to different interference ranges), it is sufficient to consider an undirected graph for the purposes of computing an independent set since presence of an edge (A,A') (whether directed or undirected) must only serve the purpose of preventing A and A' to be in an independent set together.

independent set of reader of near-maximum weight to activate in each time slot.

A. Single Channel Setting

We now formally address the MCS problem for the single channel, and present a greedy algorithm (GA-1). Recall that GA-1 uses (as a subroutine) the DWIS-PTAS algorithm for an appropriately defined DWIS problem. We start by describing the greedy algorithm. Then, we define the DWIS problem, describe the DWIS-PTAS algorithm (an approximation algorithm for the DWIS problem), and prove the approximation bound of the DWIS-PTAS algorithm using a few lemmas. Finally, we prove the approximation bound of GA-1, the greedy algorithm for the MCS problem.

Greedy Algorithm (GA-1). The Greedy Algorithm (GA-1) algorithm for the single channel MCS problem works in steps.

- In the q^{th} step, the DWIS-PTAS algorithm (described below) is used to select an independent set of readers with near-maximum weight.
- The selected set of readers are to be activated in the qth time slot with the same available channel.
- GA-1 terminates when there are no more unread subelements.

Note that the algorithm is run statically to determine the schedule. This needs to be done only once. We will now show that the above GA-1 algorithm delivers a near-optimal schedule of readers. We first formally state the DWIS problem of selecting an independent set of readers with maximum weight, and then, present the DWIS-PTAS algorithm.

Dynamic-Weighted Independent Set (DWIS) Problem. Let G be the interference graph of the given set of readers. Let each reader/vertex A in G be associated with w(A), the weight of A in the *given* time slot. The *DWIS problem* is to select a maximum weighted independent set in the interference graph. The DWIS problem is NP-hard since its special case corresponding to null interrogation regions and uniform weights is equivalent to the NP-hard problem of unweighted independent set in unit-disk graphs [11].

Below, we present DWIS-PTAS, a polynomial-time approximation scheme (PTAS) for the DWIS problem in two dimensions, and then, generalize it to three dimensions. The below DWIS-PTAS is a generalization of the PTAS for the unweighted independent set problem in unit-disk graphs presented in [11]. The main difficulty in generalizing the result of [11] arises due to the fact that in our context $w(A_1 \cup A_2)$ may be less than $w(A_1) + w(A_2)$ for two sets of readers A_1 and A_2 . Note that we do not make the unit-disk assumption; however, for the running time to be polynomial, the area of the interrogation region should have a known lower bound (see Equation 1 and the following discussion).

Definition 7: (Interference Reach (T); Interrogation Reach (S).) Let T be such that interference region of each reader is contained in a sphere or disk of radius T. Similarly, let S be such that the interrogation region of each reader is contained

in a sphere or disk of radius S. We refer to T and S as interference and interrogation reach respectively. Note that T and S values are bounded, due to the bounded reader's transmission power or tag's limited power/circuitry.

DWIS-PTAS (in two-dimensions). Consider an interference graph G with associated weights as defined above. The DWIS-PTAS algorithm consists of the following steps. Let k be a given positive integer (higher k entails higher time-complexity, but better approximation ratio).

- Divide the whole rectangular region⁴ into horizontal strips of width $\max(T, 2S)$. Note that if two readers A_1 and A_2 are at least $\max(T, 2S)$ distance away, then (i) they do not interfere, and (ii) $w(\{A_1, A_2\}) = w(A_1) + w(A_2)$.
- For each i, $0 \le i \le k$, partition the graph G into l disjoint subgraphs $G_{i1}, G_{i2}, \ldots, G_{il}$ by removing nodes in horizontal strips congruent to $i \mod (k+1)$. See Figure 3.
- Find a near-optimal independent set in each subgraph
 G_{ip}. Based on Lemma 2 (described later), we can actually
 find an independent set of weight at least k/k+1 times the
 optimal weight in polynomial time.
- For each i, take the union of the independent sets of G_{ip}
 (1 ≤ p ≤ l). Since the width of the horizontal strip is at least max(T, 2S), the union forms an independent set in

$$G_i = \bigcup_{1 \le p \le l} G_{ip}$$

and the weight of the independent set in G_i is the sum of the weights of the independent sets of G_{ip} .

• Pick the best (maximum weighted) of the independent sets of G_i 's as the independent set of G.

Lemma 1 shows that an optimal independent set of one of the subgraphs G_i has a weight of at least $\frac{k}{k+1}$ times the maximum weight of an independent set in G. Thus, by Lemma 1 and 2, we have that the above described DWIS-PTAS yields a $(\frac{k}{k+1})^2$ -approximate independent set for any given integer k. This constitutes Theorem 1. We now develop these lemmas/theorems to prove the approximation ratio of DWIS-PTAS.

Lemma 1: Let the maximum weight of an independent set in G_i be W_i and in G be W. Then,

$$\max_{0 \le i \le k} W_i \ge \frac{k}{k+1} W.$$

PROOF. Let O be the optimal solution of DWIS problem, i.e., the maximum-weight independent set in G. Let

$$O_i = O \cap (G - G_i),$$

i.e., O_i is the set of nodes from the optimal solution O in the shaded horizontal strips of Figure 3. Thus, $O = \bigcup_{0 \le i \le k} O_i$.

For any $U \subseteq O$, let e(U) denote the number of unread subelements that are well-covered by U in presence of O. In

⁴This rectangular region, which includes the interrogation regions of all the given readers, can be arbitrarily large since the time complexity of our algorithm does not depend on the region's size.

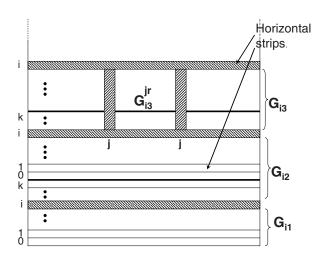


Fig. 3. Division of graph G into subgraphs G_{ip} : First, the whole region is divided into horizontal strips, which are numbered iteratively from 0 to k as shown above. Then, for each i ($0 \le i \le k$), strips numbered i (shaded in the figure) are removed to yield subgraphs $G_{i1}, G_{i2}, \ldots, G_{il}$ for some finite l. Similarly, each G_{ip} is vertically partitioned into G_{ip}^{jr} (for use in Lemma 2).

other words, e(U) is w(U) minus the number of subelements that are contained in the region monitored by U as well as O-U (and hence, not well-covered by U in presence of O, due to reader-reader collisions). Thus, we have

$$e(U) \le w(U)$$
.

Also, since $O=\bigcup_i(O_i)$, we have $w(O)=\sum_{0\leq i\leq k}e(O_i)$. Thus, there exists a $t,1\leq t\leq k$, such that $e(O_t)\leq \frac{1}{k+1}w(O)$. Now, since $O=O_t\cup\ (O\cap G_t)$, we have $w(O)=e(O_t)+e(O\cap G_t)$ and thus,

$$e(O \cap G_t) \ge \frac{k}{k+1} w(O) = \frac{k}{k+1} W.$$

For the rest of the proof, note that

$$\max_{0 \le i \le k} W_i \ge W_t \ge w(O \cap G_t) \ge e(O \cap G_t) \ge \frac{k}{k+1} W.$$

For clarity of presentation, let us use β to denote the upper bound on the size of an independent set of readers in a square of size $\max(T,2S)\times \max(T,2S)$. If θ is the minimum area of an interference region, then

$$\beta = (\max(T, 2S))^2 / \theta. \tag{1}$$

Note that β is bounded by a constant, if we assume θ is bounded from below. We now show the approximation ratio of the DWIS-PTAS algorithm; we omit the proofs due to space constraints.

Lemma 2: Consider a subgraph G_{ip} (as defined above) where $1 \leq p \leq l$ and $1 \leq i \leq k$. In $|G_{ip}|^{O(k^2\beta)}$ time, we can construct an independent set in G_{ip} whose weight is at least $\frac{k}{k+1}$ times the optimal.

PROOF. We construct subgraphs G_{ip}^{jr} in G_{ip} for $1 \leq j \leq k$ and $1 \leq r \leq l_p$ (for some l_p) by vertical division of G_{ip} , just as G was divided horizontally into subgraphs G_{ip} . See Figure 3. Using a simple packing argument, we can see that the maximum size of an independent set in G_{ip}^{jr} is at most $O(k^2\beta)$. Thus, we can compute the maximum independent set in G_{ip}^{jr} by exhaustive search, and take a union over all r to yield a maximum independent set in $G_{ip}^{j} = \bigcup_r G_{ip}^{jr}$. Then, we pick the best independent set among G_{ip}^{j} over all j, which gives a $\frac{k}{k+1}$ -approximate independent set for G_{ip} (based on arguments similar to Lemma 1).

The proof of the below theorem follows from the above two lemmas [20].

Theorem 1: The DWIS-PTAS algorithm runs in $|\mathcal{R}|^{O(k^2\beta)}$ time and returns an independent set whose weight of at least $(\frac{k}{k+1})^2$ times the optimal.

<u>IDWIS-PTAS</u>: Improved DWIS-PTAS. As suggested in [11], we can improve the performance of DWIS-PTAS by computing the weighted independent set in G_{ip} optimally using a dynamic programming approach. The improved DWIS-PTAS (IDWIS-PTAS) runs in $|\mathcal{R}|^{O(k\beta)}$ time and delivers a solution with an approximation ratio of (k/k+1).

Theorem 2: The IDWIS-PTAS algorithm runs in $|\mathcal{R}|^{O(k\beta)}$ time and returns an independent set whose weight is at least $\frac{k}{k+1}$ times the optimal.

<u>IDWIS-PTAS</u> in 3D. The above described IDWIS-PTAS can be easily generalized to three dimensions. Essentially, we further divide G_{ip} vertically into G_{ip}^{jr} as shown in Figure 3. Then, using dynamic programming, we can compute the optimal independent set in the hyper-rectangle G_{ip}^{jr} in $|\mathcal{R}|^{O(k^2\beta)}$ time. Here, β is the bound on the maximum size of an independent set in a *cube* of size $\max(T, 2S) \times \max(T, 2S) \times \max(T, 2S)$. Using similar arguments as before, we get the following result.

Theorem 3: In three-dimensions, the IDWIS-PTAS algorithm runs in $|\mathcal{R}|^{O(k^2\beta)}$ time and returns an independent set whose weight of at least $(\frac{k}{k+1})^2$ times the optimal weight for any positive integer k.

Performance of GA-1 for the MCS Problem. Recall that in q^{th} step of the GA-1 algorithm, we use the IDWIS-PTAS to select a set of readers to activate in the q^{th} time slot. For a given $\epsilon > 0$, if we choose k as the smallest integer that satisfies

$$\left(\frac{k+1}{k}\right)^2 \le (1+\epsilon),\tag{2}$$

we have the following result.

Theorem 4: Given set of readers \mathcal{R} in three-dimensions, GA-1 returns a covering schedule of readers \mathcal{R} of size at most $2(1+\epsilon) \ln |\mathcal{R}|$ times the optimal size, for any $\epsilon > 0$. Moreover, GA-1 runs in $|\mathcal{R}|^{O(\beta/\epsilon)}$ time.

PROOF. Since GA-1 iterates until there are no unread subelements, any location in the monitored region is indeed well-covered by an active reader in one of the time slots of

the GA-1 solution. Thus, GA-1 returns a covering schedule of readers. Time complexity of GA-1 follows from Theorem 3 and choice of k. We now show the approximation result.

Let \mathcal{A}_q and \mathcal{O}_q be the set of readers selected to be active in the q^{th} time slot by GA-1 and optimal algorithm respectively. Let $\mathcal{A}=\{\mathcal{A}_1,\mathcal{A}_2,\ldots,\mathcal{A}_Q\}$ and $\mathcal{O}=\{\mathcal{O}_1,\mathcal{O}_2,\ldots,\mathcal{O}_P\}$ represent the solution returned by GA-1 and optimal algorithm respectively, where Q and P are the number of time slots used by GA-1 and optimal algorithm respectively. We will show that $Q\leq 2(1+\epsilon)(\ln |\mathcal{R}|)P$.

Let us consider the q^{th} step of GA-1, wherein readers in \mathcal{A}_q are selected to be active in the q^{th} time slot. At each step, we distribute the cost of one (time slot) to all the unread subelements that are well-covered by \mathcal{A}_q in presence of \mathcal{A}_q in the q^{th} time slot. Let c_s denote the cost distributed to the subelement s when its read. If s is unread at q^{th} time slot and is well-covered by \mathcal{A}_q (in presence of \mathcal{A}_q), then $c_s = \frac{1}{U_q - U_{q-1}}$, where U_q is the number of unread subelements at the end of (after the) q^{th} time slot of GA-1.

Let S be the set of all subelements, and $E(\mathcal{O}_p)$ denote the set of subelements in S that are well-covered by the set of readers \mathcal{O}_p in presence of \mathcal{O}_p . Now, since the optimal solution has to read all subelements, we have

$$Q = \sum_{s \in \mathcal{S}} c_s \le \sum_{\mathcal{O}_p \in \mathcal{O}} \sum_{s \in E(\mathcal{O}_p)} c_s.$$
 (3)

In the next paragraph, we will show that for any $\mathcal{O}_p \in \mathcal{O}$,

$$\sum_{s \in E(\mathcal{O}_p)} c_s \leq 2(1+\epsilon) \ln |\mathcal{R}|. \tag{4}$$

From Equation 3 and 4, we get $Q \leq 2(1+\epsilon)(\ln |\mathcal{R}|)P$.

Proving Equation 4. Let u_q denote the number of unread subelements in $E(\mathcal{O}_p)$ after the q^{th} time slot of GA-1. Without loss of generality, we can assume that \mathcal{O}_p is an independent set of readers (else, some readers in \mathcal{O}_p would be redundant, as there is only a single channel available). Note that u_0 is the total number of subelements in $E(\mathcal{O}_p)$. Thus,

$$\sum_{s \in E(\mathcal{O}_p)} c_s = \sum_{q=1}^{Q} (u_{q-1} - u_q) \cdot \frac{1}{U_q - U_{q-1}}$$

By Theorem 3 and choice of k, we know that the total weight of \mathcal{A}_q (= $U_q - U_{q-1}$) is at least $(\frac{1}{1+\epsilon})u_{q-1}$, since \mathcal{O}_p is also an independent set of readers with weight at least u_{q-1} in the q^{th} time slot. Thus, we have

$$\sum_{s \in E(\mathcal{O}_n)} c_s \le (1 + \epsilon) \sum_{q=1}^{Q} (u_{q-1} - u_q) \cdot \frac{1}{u_{q-1}}$$

Using some algebra ([6], Chapter 35.3), we get

$$\sum_{s \in E(\mathcal{O}_p)} c_s \le (1 + \epsilon) \ln u_0.$$

Since $u_0 = |E(\mathcal{O}_p)| \leq |\mathcal{R}|^2$, we get

$$\sum_{s \in E(\mathcal{O}_p)} c_s \le 2(1+\epsilon) \ln |\mathcal{R}|.$$

B. Multiple Channels Setting

In this subsection, we consider the MCS problem when there are multiple available channels in the system. For example, in the EPCGlobal Gen2 standard [2], there are about 50 available channels. However, unlike in previous cases, algorithms developed here are heuristics without any performance guarantees. We evaluate the empirical performance of the developed heuristics in Section VII.

GA-M: Greedy Algorithm For Multiple Channels. For the case of multiple available channels, we design a greedy algorithm (GA-M) that works as follows. GA-M iterates through time slots, and for each slot, it selects a set of active readers with appropriately chosen associated channel for each reader, such that the set of active readers operating on the same channel form an independent set in the interference graph. The readers with their associated channels are chosen in a greedy manner for each time slot as follows. Consider the q^{th} time slot. We maintain a set RC of reader-channel pairs, such that a pair $(A,c) \in RC$ implies that the reader r has been selected to be active with channel c in the q^{th} time slot. Initially, RC is empty. Then, we iteratively pick the "best" reader-channel (A, c) pair to add to RC. The best reader-channel pair for a given RC is defined as a pair (A, c)that maximizes the total number of unread subelements wellcovered by $(RC \cup \{(A,c)\})$ (in presence of $(RC \cup \{(A,c)\})$) in the q^{th} time slot. The above process in continued until no more tags can be read in the q^{th} time slot. At that point, GA-M finalizes RC as the set of reader-channel pairs for the q^{th} time slot, and starts the above process again for the next time slot.

VI. Minimum Reading Schedule (MRS) Problem

So far, we considered the scenario where the spatial distribution of tags was unknown. Recall that in this case only the Minimum Covering Schedule problems made sense. This is because it was not possible to learn how much time to allow for various subelements to be read, as time to read all tags in a subelement is proportional to the number of tags in that subelement. However, when the tag distribution is known, we can model this time easily. Thus, we can consider a more meaningful version of the problem, where we try to read all tags as fast as possible. We call this the Minimum Reading Schedule (MRS) problem.

In the model of the problem we consider, in a given time slot, each active reader reads a *random* well-covered unread⁵ tag from its interrogation region. The size of the time slot is chosen to be large enough to allow the above to happen.

⁵As before, a tag is turned "passive" when it is read. A passive (already read) tag does not respond to any future queries by any reader.

Due to this randomness in reading, we need to formulate the reading of a tag/subelement in a probablistic way as done below. Based on the the defined probabilistic way of reading, we formulate the MRS problem, and present the generalization of the GA-1 scheme from the previous section to solve the MRS problem.

Probabilistic Model for Reading a Tag/Subelement. For clarity of presentation, we assume *uniform* distribution of tags; our techniques easily generalize to non-uniform tag distribution. Let \mathcal{R} be the set of given readers, and \mathcal{M} be region monitored by \mathcal{R} . For each subelement s_j , we maintain two values, viz..

- 1) $g(s_j)$, the *number of tags* in s_j . The value $g(s_j)$ is available from the given distribution of tags, and it remains constant across time slots.
- 2) $p(s_j)$, the *probability* that a tag within s_j has not been read (based on a probablistic model described below) in the previous time slots. The probability $p(s_j)$ is same for all the tags in a subelement.

Initially (in the first time slot), the probability $p(s_j)$ is 1 for each subelement s_j . Now, consider the q^{th} time slot, and let $p(s_j)$ represent the probability of a tag in s_j not been read in the previous (q-1) time slots. Let A be an active reader in the q^{th} time slot, and let s_1, s_2, \ldots, s_l be the "not-fully-read" subelemements (i.e., subelements with at least one unread tag) well-covered by A (in presence of the set of readers active in the given q^{th} time slot). The probability that a tag in s_j has not been read after q time slots is given by:

New
$$p(s_i) = \max(0, p(s_i)(1-b)),$$
 (5)

where $b = 1/(g(s_1)p(s_1) + g(s_2)p(s_2) \dots + g(s_l)p(s_l))$ is the probability of any particular tag (well-covered by A) being read by A in the q^{th} time slot. Based on the above model, we now define when a subelement is considered fully-read.

Definition 8: (Fully-Read/Not-Fully-Read Subelement.) In a given time slot, a subelement s_j is considered fully-read if $p(s_j)$ is zero at the start of the given time slot; otherwise, s_j is considered not-fully-read (i.e., if $p(s_j) > 0$ at the start of the given time slot).

Definition 9: (Reading Schedule of Readers.) Consider a set of readers $\mathcal R$ and a number of tags $|\mathcal G|$ distributed uniformly in the region monitored by the readers. Let F be the set of available channels. A reading schedule of readers to read all the tags in $\mathcal G$ in τ time slots is an assignment $\Psi:(\mathcal R\times\{1,2,\ldots,\tau\})\to(F\cup\{\text{Inactive}\})$ of readers to channels (or being inactive) in each time slot, such that all subelements have been fully-read by the end of τ time slots. The number of time slots τ is referred to as the size of the reading schedule of readers.

Even though the notion of fully-read is probabilistic, it is easy to see (from Equation 5) that a reading schedule of readers is *guaranteed* to read all tags, as long as (in every time slot) each active reader, with at least one well-covered tag, successfully reads at least one tag.

Minimum Reading Schedule (MRS) Problem. Given a set of RFID readers \mathcal{R} , the number of tags $|\mathcal{G}|$, and the distribution of the tags in the region monitored by \mathcal{R} , the *Minimum Reading Schedule Problem* is to find a reading schedule of readers of smallest size. MRS problem is easily NP-hard (reduces to setcover).

A. Single and Multiple Channels

In this subsection, we first extend the GA-1 algorithm of the previous section (for the MCS problem) to the MRS problem for the case of a single channel. The case of multiple channel is discussed briefly at the end.

EGA-1: Extended GA-1 Algorithm. We use EGA-1 to refer the extended GA-1 algorithm. As in the GA-1 algorithm, the q^{th} step of the EGA-1 algorithm constitutes of selecting a independent set of readers with near-maximum weight to activate in the q^{th} time slot. EGA-1 terminates when all subelements have been fully-read (i.e., the weight of each reader has become zero).

Definition 10: (Weight of Readers (redefined).) Here, we define the weight w(A) of a set of readers A as the reduction in the sum of the $g(s_j)p(s_j)$ of the not-fully-read subelements s_j well-covered by A in presence of A.

It can be shown (see [20]) that the IDWIS-PTAS algorithm remains a PTAS for the interference graph with the above defined weight function. Thus, we can use IDWIS-PTAS in q^{th} step of EGA-1 to select a set of active readers in the q^{th} time slot. The EGA-1 algorithm continues until all the subelements have been fully-read. Below, we state the result on the approximation ratio of the above described EGA-1 algorithm; see [20] for proof.

Theorem 5: Given a set of readers \mathcal{R} and a distribution of $|\mathcal{G}|$ tags in the (three-dimensional) region monitored by the readers, EGA-1 returns a reading schedule of readers of size at most $(1+\epsilon)\ln|\mathcal{G}|$ times the optimal size, for any $\epsilon>0$. Moreover, EGA-1 runs in $O(|\mathcal{G}|)|\mathcal{R}|^{O(\beta/\epsilon)}$ time.

MRS Problem in Multiple Channels. For the case of multiple channels, we use the same heuristic as the one presented in the previous section for the multiple channels, except that we use the weight function as defined in Definition 10.

VII. Performance Evaluation

In this section, we evaluate the performance of our designed algorithms using a custom simulator. For the MCS problem, we compare the sizes of covering schedules computed by various algorithms, and for the MRS problem, we simulate a tree-splitting based link layer protocol and compare the sizes of reading schedules computed by various algorithms for a given random distribution of tags.

In the simulations, we uniformly and randomly distribute 50 readers in a rectangular region of size 100×100 units. For

 $^{^6}$ In proving Lemma 1 for the defined weight function, the value e(U) is defined as the number of readers in U that well-cover at least one non-fully-read subelement in presence of O in the given time slot.

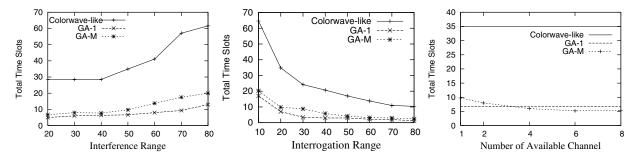


Fig. 4. Performance of the GA-1, GA-M, and Colorwave-like algorithms for the MCS problem. (a) Varying interference range with single channel, (b) Varying interrogation range with single channel, and (c) Varying number of available channels.

the MRS problem, we also distribute randomly 1200 tags in the region. The interrogation and interference regions are disks of *default* radius/range 20 units and 50 units respectively. For GA-1 and EGA-1 algorithms, we use k=2 (i.e., $\epsilon=1.25$), since higher values of k did not result in noticeable improvement in performance but were much slower. We compare our algorithms with the Colorwave algorithm [18] for the MRS problem or a Colorwave-like algorithm for the MCS problem. As discussed in Section III, other works on avoiding collisions in RFID systems either consider only tag-tag collisions [12], [15]–[17], or have very different objective criteria [7], [9], or assume sophisticated tag technology [2].

MCS Problem. First, we evaluate the performances of GA-1 and GA-M for the MCS problem. In this setting, we do not take the tag distribution into consideration, and compare the covering schedules of readers delivered by various algorithm. For comparison, we use a random algorithm similar to the Colorwave algorithm [18], wherein each reader picks a random time slot, such that interfering readers have different time slots and each subelement in the monitored region is wellcovered. In plots, we refer to this algorithm as Colorwave-like. Figure 4(a) shows the single channel performance with varying interference ranges. As expected, all algorithms perform worse (takes more time slots) with increasing interference range. The GA-M heuristic performs close to the approximation algorithm GA-1. The performance gap is bigger for larger interference range, because for the given parameter values (region size of 100×100 and k=2) GA-1 solution is actually optimal for interference range ≥ 50 . Figure 4b shows the single channel performance with varying interrogation range. We observe that the performance of each algorithm improves with increase in interrogation range, because larger interrogation region entails a larger coverage area. For both the above experiments, GA-1 and GA-M perform significantly better than Colorwavelike algorithm for all range values. Since Colorwave-like algorithm is an example of a random access scheme, the above exemplifies the superiority of scheduled access schemes in RFID systems.

Multiple Channels. Figure 4(c) shows multi-channel performance of GA-M for varying number of channels and the default range values. Note that GA-1 and Colorwave-like algorithms work only for single channel; the plot shows their

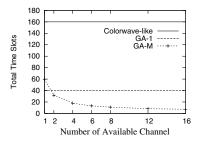


Fig. 5. Varying number of channels with larger interference range for the MCS problem.

single channel performances for comparison. We note that GA-M's performance indeed improves with more channels. However, the improvement is not significant because of a relatively small interference range. Use of multiple channels is expected to make more significant impact when interference range is relatively larger. To validate the last statement, we ran a separate experiment with different parameter values: 200 readers, interrogation range = 8 units and interference range = 60 units. See Figure 5. Note the almost proportionate decline in number of slots with increasing number of channels initially, and then, a saturation effect after about 4 channels. The saturation effect is because at that point, the number of active readers in a time slot is large enough that the reader-reader collisions (which can't be resolved using more channels) become dominant.

MRS Problem. In the second set of experiments, we evaluate the performances of EGA-1 and EGA-M algorithms for the MRS problem. Here, we use a random distribution of 1200 days in the region as part of the input, and use Colorwave for a baseline comparison. As mentioned before, a tree-splitting based link layer protocol is used for our algorithms here. We use the time slot size equivalent to make three edge traversals, since it was found to be most efficient for the given parameters [20]. For the single channel case (Figure 6(a)-(b)), the *relative* performance of various algorithms is similar to that observed in the MCS problem. We note that EGA-M heuristic performs same as the EGA-1 for small values of interference range, and performs close for larger values, for the same reason as discussed in the MCS problem. However,

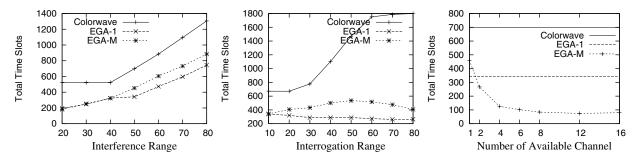


Fig. 6. Performance of the EGA-1, EGA-M, and Colorwave algorithms for the MRS problem. (a) Varying interference range with single channel, (b) Varying interrogation range with single channel, and (c) Varying number of available channels.

in Figure 6(b), we notice that the performance of Colorwave actually worsens with increase in the interrogation range. This implies that Colorwave algorithm is not effective in handling the reader-reader collisions, and this ineffectiveness seems to far outweigh the advantage of increase in coverage area. Note that Colorwave is indeed incapable of handling reader-reader collisions, since the tags do not participate in the algorithm (collision detection). Similarly, EGA-M heuristic's performance also worsen with increase in interrogation range for smaller values. In contrast, EGA-1's performance always improves with increase in interrogation range, which implies that EGA-1 is most effective in handling the reader-reader collisions.

Multiple Channels. In Figure 6(c), we observe that the increase in number of channels has more significant impact (compared to the MCS problem) on the performance of EGA-M.

Summary. In summary, our simulation results show the following. (i) For the case of one-channel, our heuristics perform close to the approximation schemes and much better than Colorwave [18]; for the MRS problem, EGA-1 is most effective in handling reader-reader collisions. (ii) For the case of multiple channels, our heuristics perform proportional to the number of channels available (upto the saturation point) for reasonable choice of parameters.

VIII. Conclusions

In this paper, we addressed the problem of efficient reading of RFID tags in a multi-reader system. Multiple readers provide concurrency and also better coverage, but also bring in additional collision problems. We have used a slotted time model, and developed algorithms to compute a near-optimal activation schedule for the readers. We have considered two scenarios – one where the distribution of tags is unknown and the other where it is known. We have considered suitable models of the tag reading problem in these scenarios.

Our algorithms assume a planned deployment of readers where a prior site survey is possible to determine interference and interrogation regions of the readers. This is a departure from more conventional adaptive approaches. However, our approach is able to produce near-optimal schedule in the single channel case. The schedule does not need to be computed dynamically. It can be computed only once, and the readers activated according to the computed schedule to read tags.

Computing a near-optimal schedule for the multiple channels case is still an open question. However, we have developed efficient heuristics. Empirical evaluations suggest that the heuristics perform quite close to the approximation algorithms for the single channel case. Evaluations also suggest that our algorithms are far superior than Colorwave, a random access based protocol targeted for similar multiple reader systems.

ACKNOWLEDGEMENT

Zhou and Das's work was partially supported by NSF grant CNS-0519734.

REFERENCES

- Passive RFID basics, 1998. http://wwl.microchip.com/downloads/en/AppNotes/00680b.pdf.
- [2] Class 1 gen. 2 uhf air interface protocol standard version 1.0.9, 2005.
- [3] N. Abramson. The ALOHA system another alternative for computer communication. In *Joint Computing Conference Proceedings*, 1970.
- [4] H. Bronnimann and M. Goodrich. Almost optimal set covers in finite VC-dimension: (preliminary version). In SoCG, 1994.
- [5] I. Chlamtac, C. Petrioli, and J. Redi. Energy-conserving access protocols for identification networks. In *IEEE/ACM ToN*, 1999.
- [6] T. Cormen et al. Introduction to Algorithms. McGraw Hill, 2001.
- [7] V. Deolalikar et al. Perturbative time and frequency allocations for RFID reader networks. Technical report, HP Labs, 2005.
- [8] H. Gupta et al. Connected sensor cover: Self-organization of sensor networks for efficient query execution. In *IEEE/ACM ToN*, 2006.
- [9] J. Ho, D. Engels, and S. Sarma. HiQ: A hierarchical q-learning algorithm to solve the reader collision problem. In SAINTW, 2006.
- [10] D. S. Hochbaum and W. Maass. Approximation schemes for covering and packing problems in image processing and VLSI. J. ACM, 32, 1985.
- [11] H. Hunt et al. NC-approximation schemes for NP- and PSPACE-hard problems for geometric graphs. J. Algorithms, 26, 1998.
- [12] D. Hush and C. Wood. Analysis of tree algorithms for RFID arbitration. In *Proc. of ISIT*, 1998.
- [13] S. Jain and S. R. Das. Collision avoidance in multi-reader RFID networks. In WiNTECH, 2006.
- [14] M. Kodialam and T. Nandagopal. Fast and reliable estimation schemes in RFID systems. In *MobiCom*, 2006.
- [15] C. Law, K. Lee, and K. Siu. Efficient memoryless protocol for tag identification. In *Intl. Wksp. on Dis. Algos. and Methods*, 2000.
- [16] J. Myung and W. Lee. Adaptive splitting protocols for RFID tag collision arbitration. In MobiHoc. 2006.
- [17] H. Vogt. Efficient object identification with passive RFID tags. In Proc. of the Intl. Conf. on Pervasive Computing, 2002.
- [18] J. Waldrop, D. Engels, and S. Sarma. Colorwave: A MAC for RFID reader networks. In *Proc. of WCNC*, 2003.
- [19] W. Wang et al. Efficient interference-aware TDMA link scheduling for static wireless networks. In MobiCom, 2006.
- [20] Z. Zhou, H. Gupta, S. Das, and X. Zhu. Slotted scheduled tag access in multi-reader RFID systems. Technical report, Stony Brook U., 2007. http://www.cs.sunysb.edu/~hgupta/ps/rfid.pdf.